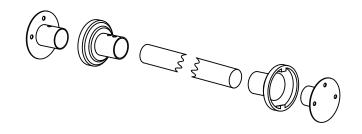
KARTNERS BATHROOM ACCESSORIES+

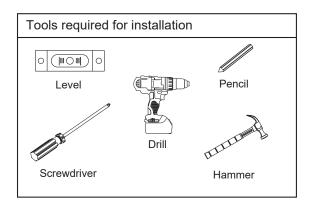
PRODUCT INSTALLATION GUIDE

FLORENCE COLLECTION SHOWER ROD

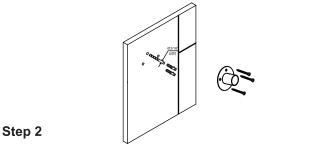
5'/60" KSR-5BR-322 6'/72" KSR-6BR-322





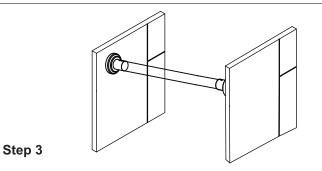


(Ò Step 1 Position one side back plate against the wall and mark outline with



pensil.

Predrill 3/16" holes on the wall to fit wall plugs, fix the plate onto the wall, make sure the post hole on the top.



Install the other plate onto the wall, and slid two backings into the plate, make sure the 2 holes on the top.

0ł Step 4 Tighten the 2 set screws each side using Allen key provided, 1 screw is to fix the tube, another screw is to fix the plate.