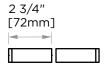




MUNICH COLLECTION

DOUBLE SHOWER DOOR HANDLE 12"2887812



PRODUCT NAME: DOUBLE SHOWER

DOOR HANDLE 12"

PRODUCT CODE: 2887812

MATERIAL: All-brass construction

KEY FEATURES: Contemporary design.

Strong rectangular shapes,

balanced by slender linear lines.

STOCKED Polished Chrome (99) **FINISHES:** Brushed Nickel (81)

Polished Nickel (68)

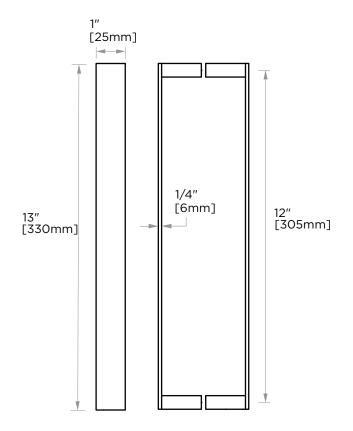
Matte Black (48)

SPECIAL 26 options available. Please see our website for

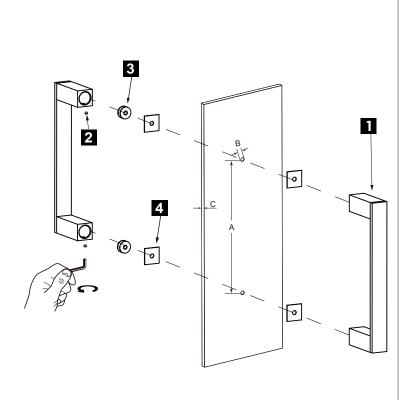
AVAILABLE: full list samples

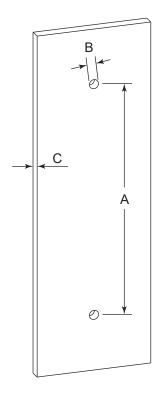
WARRANTY:

Lifetime Limited (Residential Use) One Year (Commercial Use)









HANDLES INFO

Components Included			
1	Handle	X1	
2	Set Screw M6	X2	
3	Fixing Bracket X2		
4	④ Rubber Gasket X4		

Mounting Kits Included			
	X1	Allen Key	

GLASS INFO

	Glass Hole C-C Distance		
A	8"/203mm	8"Shower Door Handle	
	12"/305mm	12"Shower Door Handle	
	18"/457mm	18"Shower Door Handle	
	24"/610mm	24"Shower Door Handle	
	36"/914mm	36"Shower Door Handle	
В	1/2" (12mm)	Glass Hole Diameter	
С	6-12mm	Glass Thickness	

* Can be used with extension kit for thicker doors

NOTE: Dimensions and specifications are subject to change without notice.