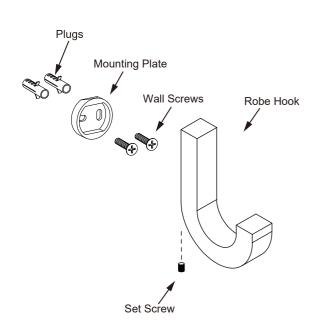
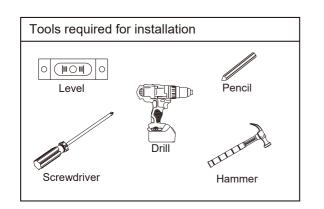
LONDON COLLECTION **SMALL COAT HOOK**

248139





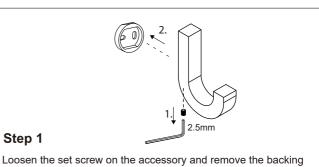
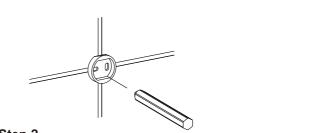
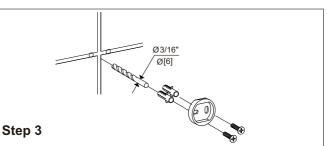


plate. Position the accessory against the wall and mark outline with pencil.

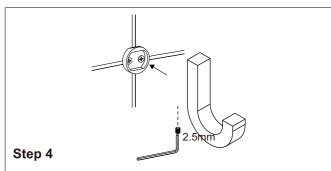


Step 2

Position the backing plate flat side down on the wall and mark holes with pencil.



Predrill 3/16" holes on the wall to fit wall plugs. Insert wall plugs into the wall. Position backing plate flat side down over the plugs and install screws.



Slide the accessory onto the backing plate and tighten the set screw using Allen key provided.